Word Flippers

a sample from All About® Reading Level 3





Word Flippers

a sample from All About® Reading Level 3

Word Flippers are a great tool for practicing concepts taught in the *All About Reading* lessons, and more than seventy-five Word Flippers are included in the program. The Word Flippers in this activity provide practice with words with prefixes.

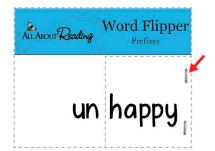
Instructions

1. Each page will create one flipper. There are three Word Flippers in this activity.




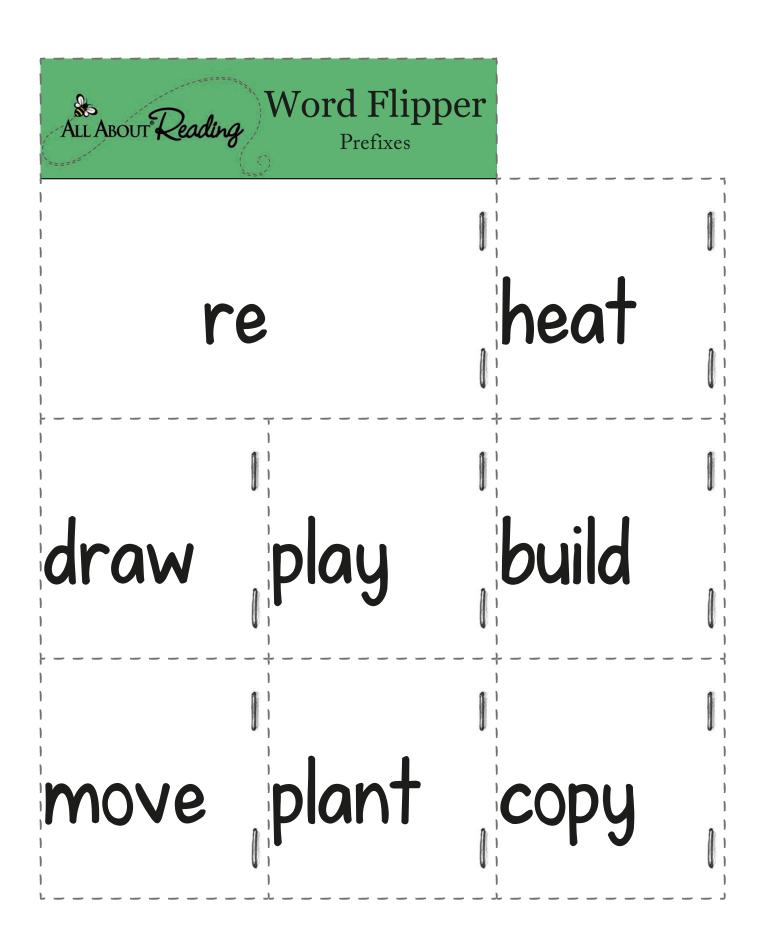
- 2. Cut apart the pages on the dotted lines.
- 3. For each Word Flipper, put the larger piece of paper on the bottom. Stack the smaller pieces on top, on the right side.




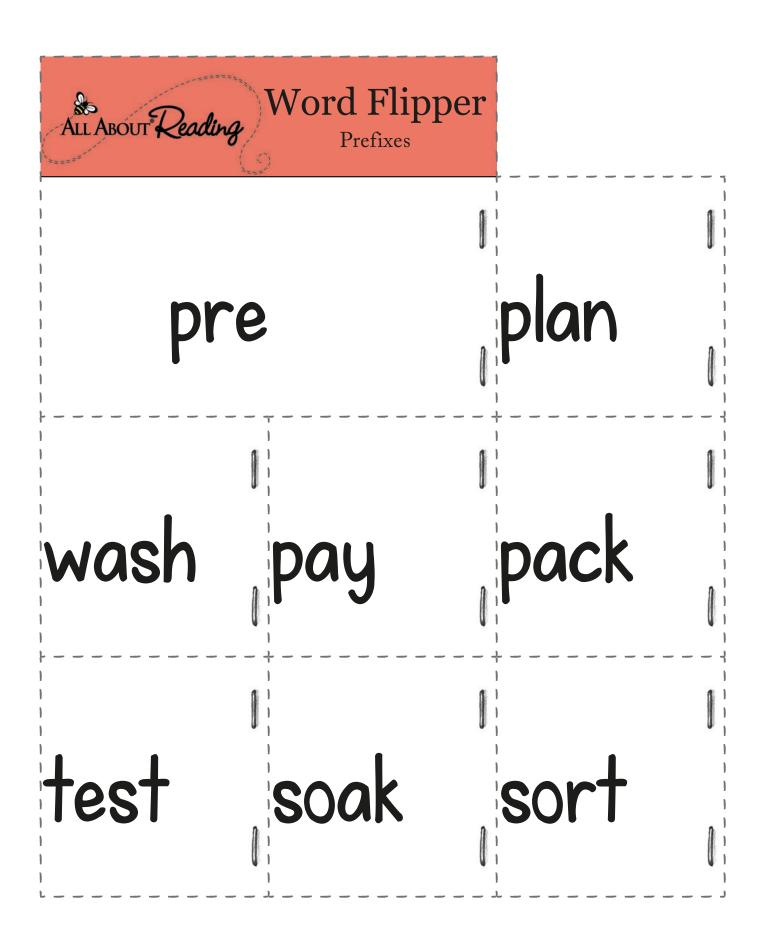


- 4. Staple the Word Flipper along the right side, as indicated.
- 5. Have your student turn the pages and read the words that are formed.











We hope you enjoyed this All About® Reading activity!

All About Reading is a fun and engaging program that starts with essential pre-reading skills and continues on to teach all five key components of reading. It contains everything your student needs to become a fluent reader for life!

- Multisensory Orton-Gillingham approach
- Lightly scripted, "open and go" lesson plans
- Mastery-based with no gaps
- Suitable for all ages and learning styles
- 100% guarantee and lifetime support



Visit us at www.AllAboutReading.com for info on our complete reading program. 715-477-1976